Recording with BBB + Opencast



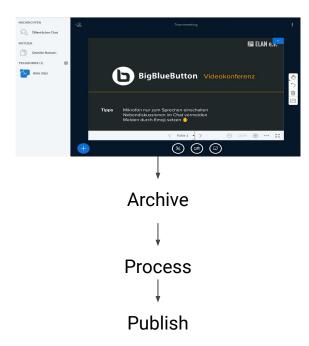




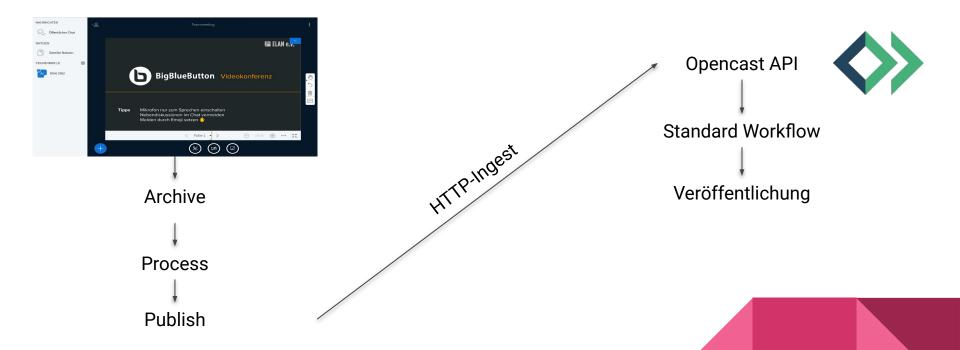
Overview

- Integration: Automatically send recordings from BBB to Opencast
 - 2 Options
 - Advantages and Disadvantages
 - What is sent to Opencast
- BBB + Opencast + Frontend
 - Example StudIP

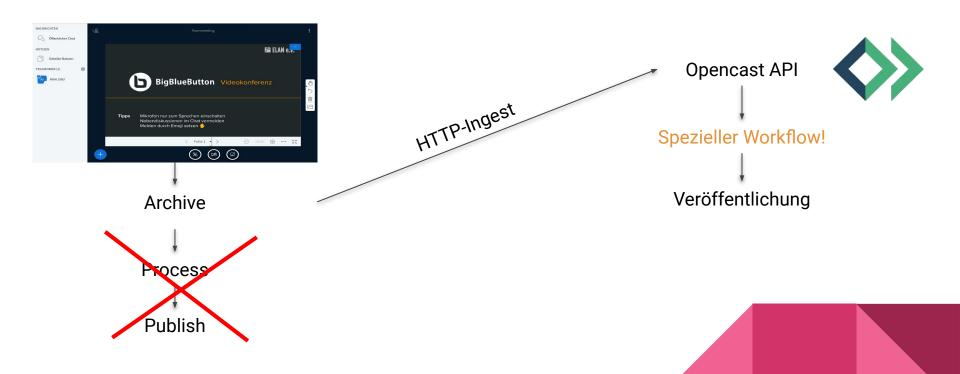
Recordings in BBB



Option #1: Post-Publish



Option #2: Post-Archive





Advantages & Disadvantages

Option #1: Post-Publish

- Easy
- Load is on the BBB server



Advantages & Disadvantages

Option #1: Post-Publish

- Easy
- Load is on the BBB server

Option #2: Post-Archive

- Load is on the OC server
- A bit more prone to errors



#1 Post-Publish

Audio

#2 Post-Archive

Audio





#1 Post-Publish

- Audio
- Webcams

#2 Post-Archive

- Audio
- Webcams (from OC 9.1)







#1 Post-Publish

- Audio
- Webcams
- Screenshare



#2 Post-Archive

- Audio
- Webcams (from OC 9.1)
- Screenshare







#1 Post-Publish

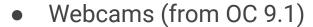
- Audio
- Webcams
- Screenshare
- Auto-Cutting





#2 Post-Archive







Auto-Cutting (from OC 9.2)







#1 Post-Publish

- Audio
- Webcams
- Screenshare
- Auto-Cutting







#2 Post-Archive









Presentation







#1 Post-Publish

- Audio
- Webcams
- Screenshare
- Auto-Cutting

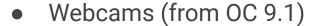






#2 Post-Archive













Shared Notes

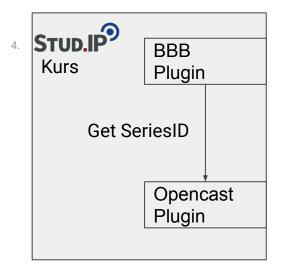








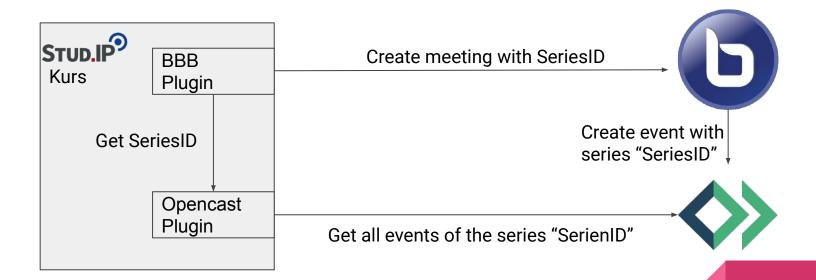
What is missing?

- Chat as subtitles is suboptimal
- Shared Notes "exist"
- No annotations on the slides at all











Links & Info

- E-Mail: wilken@elan-ev.de
- Integration on Github: https://github.com/elan-ev/opencast-bigbluebutton-integration

Thank you for listening



